High Power SOA Chip



Part Number: CHP-288

High Power SOA Chip Single-Mode SOA Fabry-Perot Wavelength at 1310nm



Features

- High Output Power
- High Dynamic Range
- High Efficiency
- Standard SOA Bare Die
- Cost Effective

Application

- OTDR
- Lidar
- Free Space Communications
- Network Test Equipment



SemiNex delivers the highest available power at infrared wavelengths between 12xx and 19xx nm. When necessary, we will further optimize the design of our InP & GaSb laser chips to meet our customers' specific optical and electrical performance needs. Diodes, bars and packages are tested to meet customer and market performance demands. Typical results and packaging options are shown. Contact SemiNex for additional details or to discuss your specific requirements.

SemiNex Corporation • 153 Andover Street, Suite 201, Danvers, MA 01923 • 978-326-7700 • sales@seminex.com



Specification

CHP-288



Optical	Symbol	Тур.	Units
Center Wavelength	λ _c	1310	nm
Output Power @1A*	Pout	0.45	watts (±10%)
Aperture Width	AW	4	μm
Aperture Height	AH	1	μm
Gain @ Pin = 10μW	G	35	dB
Beam Exit Angle	θεχτ	19.5	Degree
Noise Figure	NF	6	dB
Polarization Extinction Ratio	PER	18	dB
Fast Axis Div.	ΘT	28	Deg FWHM
Slow Axis Div.	Θ	16	Deg FWHM
Front Facet Reflectivity		<0.1%	
Rear Face Reflectivity		<0.1%	
Waveguide		Curved	
Electrical	Symbol		Units
Operating Current	l _{op}	1	A
Operating Voltage	Vop	2	V
Mechanical		Range	Units
Chip Length		2500	μm
Chip Width		500	μm
Operating Temp.**		-20 to 75	°C
Storage Temp.		-40 to 85	°C

*Optical Power for 1310nm Chips CHP-288 and CHP-290 has an SOA current @ 1.2A and Pin @ 7mW *Optical Power for 1550nm Chips CHP-285 and CHP-287 has an SOA current @ 1.4A and Pin @ 36mW

*Specified values are rated at a constant heat sink temperature of 20°C. **High temperature operation will reduce performance and MTTF.

Unless otherwise indicated all values are nominal.

SemiNex Corporation • 153 Andover Street, Suite 201, Danvers, MA 01923 • 978-326-7700 • sales@seminex.com

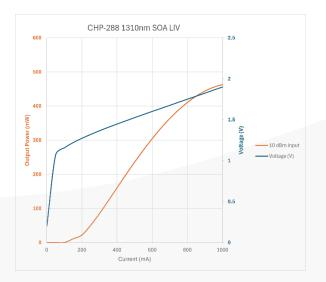
High Power SOA Chip



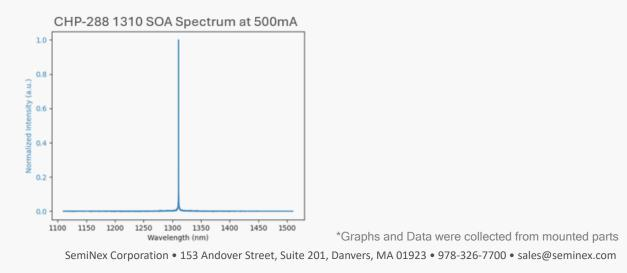
SemiNex Laser Diodes CHP-288

Graphs & Data

Typical CHP L-I-V Characteristics




Typical CHP Output Spectrum

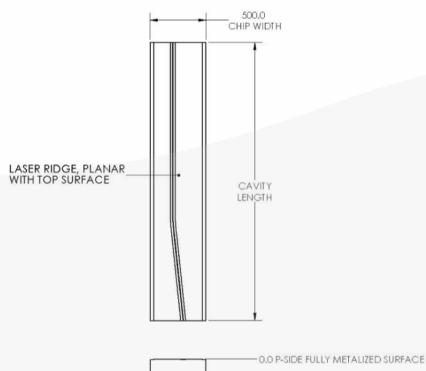


High Power SOA Chip



Mechanical Drawing





CHIP ATTRIBUTES			
WAVELENGTH	1550nm ±20nm		
APERTURE WIDTH	4µm±1µm		
CHIP WIDTH	0.500mm ±10µm		
THICKNESS	160µm±10µm		
CAVITY LENGTH	2.5mm ±10µm		

P-METAL				
MATERIAL	THICKNESS (nm)	TOLERANCE (nm)		
Ti	50	±10		
Pt	125	±25		
Au	250	±50		

N-METAL				
MATERIAL	THICKNESS (nm)	TOLERANCE (nm)		
Ti	30	±10		
Pt	125	±25		
Au	400	±40		

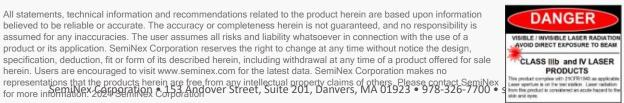
160.0 N-SIDE FULLY METALIZED SURFACE

All statements, technical information and recommendations related to the product herein are based upon information

believed to be reliable or accurate. The accuracy or completeness herein is not guaranteed, and no responsibility is assumed for any inaccuracies. The user assumes all risks and liability whatsoever in connection with the use of a

product or its application. SemiNex Corporation reserves the right to change at any time without notice the design,

herein. Users are encouraged to visit www.seminex.com for the latest data. SemiNex Corporation makes no



SemiNex Corporation • 153 Andover Street, Suite 201, Danvers, MA 01923 • 978-326-7700 • sales@seminex.com